## Ma

KEY STAGE

# TIER **4–6**

# Paper 1 Calculator not allowed

Mathematics test

First name	 
Last name	 
School	

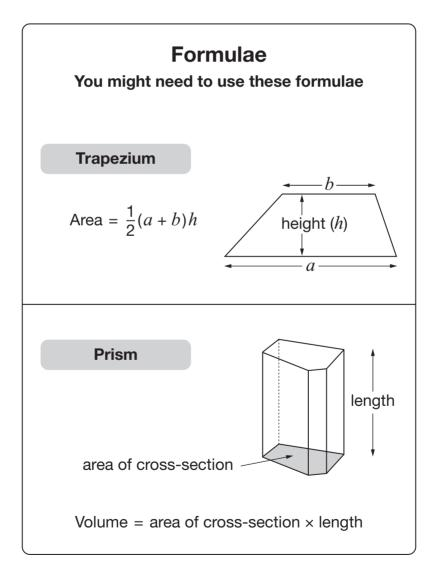
## Remember

- The test is 1 hour long.
- You must not use a calculator for any question in this test.
- You will need: pen, pencil, rubber, ruler, tracing paper and mirror (optional).
- Some formulae you might need are on page 2.
- This test starts with easier questions.
- Try to answer all the questions.
- Write all your answers and working on the test paper do not use any rough paper. Marks may be awarded for working.
- Check your work carefully.
- Ask your teacher if you are not sure what to do.

For marker's use only
-----------------------

TOTAL MARKS https://www.SATs-Papers.co.uk

# Instructions Answers Answers This means write down your answer or show your working and write down your answer. Calculators Calculators You must not use a calculator to answer any question in this test.



Ŋ

**1.** Work out the following.

65 × 9

1 mark

1 mark

## 154 ÷ 7

KS3/08/Ma/Tier 4–6/P1 Sourced from SATs-Papers.co.uk **2.** Here is a number line.

It can help you work out the answers to the calculations below. The first one is done for you.

$$-3 + 1 = -2$$

$$-4 + 1 = --2$$

$$1 \text{ mark}$$

$$-2 + 5 = ---2$$

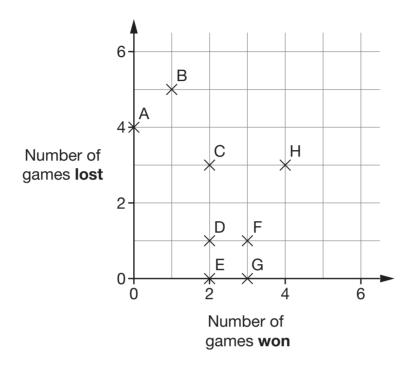
$$1 \text{ mark}$$

$$3 - 5 = ----2$$

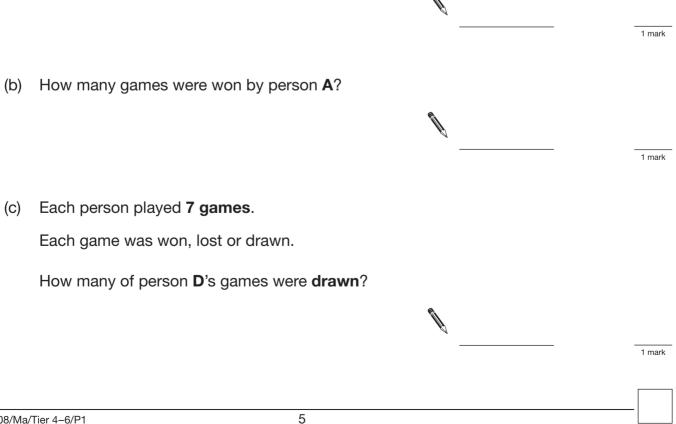
4

**3.** 8 people took part in a chess competition.

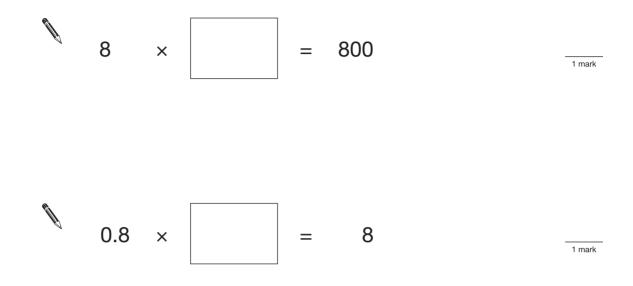
The diagram shows how many games each person won, and how many games each person lost.



(a) Who won the most games? Write the person's letter.



**4.** Write the missing numbers in the boxes.

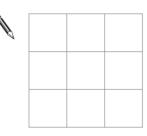


5. Look at the calculation below.Write the correct digits in the boxes.

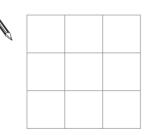
2 marks

6. On the square grid below, some squares are shaded to make a pattern with exactly 4 lines of symmetry.

 (a) On the square grid below, shade some squares to make a pattern with exactly 2 lines of symmetry.



(b) On the square grid below, shade some squares to make a pattern with exactly **1 line** of symmetry.



1 mark

7. (a) Henry thinks of a number between 1 and 20

He thinks of the number 12

ę,

For each question below, tick ( $\checkmark$ ) Yes or No for Henry's number.

	Yes	No
Is it an <b>even</b> number?		
ls it a <b>multiple of 3</b> ?		
ls it a <b>factor of 18</b> ?		

1 mark

(b) Ashraf also thinks of a number **between 1 and 20** 

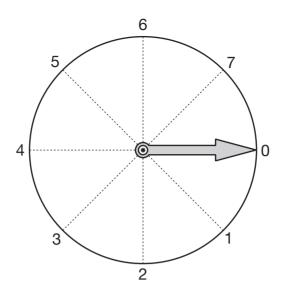
The table shows information about his number.

	Yes	No
Is it an <b>even</b> number?		$\checkmark$
Is it a <b>multiple of 3</b> ?	$\checkmark$	
Is it a <b>factor of 18</b> ?		$\checkmark$

What is Ashraf's number?



8. Look at the dial.



The pointer starts at 0 and turns **clockwise** around the centre.

(a) Which number does it point to after turning clockwise through 90°?

9

(b) The pointer turns clockwise from 3 to 6Through how many degrees does it turn?

9. The table shows the temperatures in 10 cities on a day in December.

City	Temperature in °C
Athens	18
Barcelona	16
Berlin	7
Brussels	8
Dublin	9
Geneva	6
Madrid	12
Moscow	2
Paris	6
Rome	19

(a) Which temperature was the **mode**?



1 mark

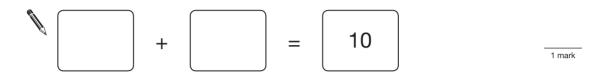
(b) In a different city, the temperature was 5°C lower than in Moscow.What was the temperature in this city?

4	°C	;

**10.** Write two numbers that add to 10

One of the numbers must be **positive**.

The other number must be **negative**.



**11.** Work out the following.

 $1.2 \times 6$ 



1.2 ÷ 6



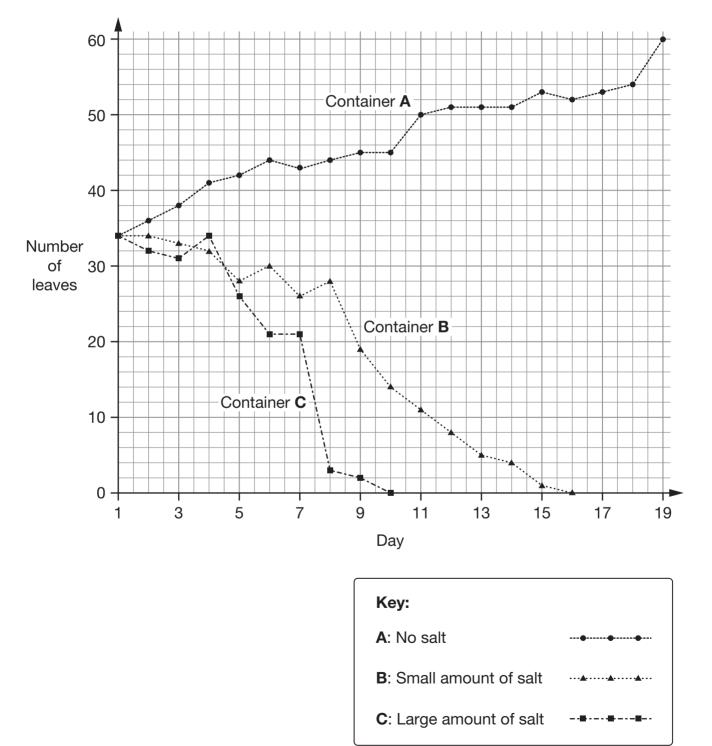
11

**12.** Duckweed is a plant that grows in water.

Pupils added different amounts of salt to three identical containers of water.

In each container they put some duckweed plants.

Then they recorded the number of leaves on the plants every day.



## **Results:**

(a) How many leaves were in each container on day **1**?

(b) In container **A**, how many **more** leaves were there on day **19** than on day **1**?

(c) Duckweed plants with no leaves are dead.

On which day did the pupils record that the plants in container **B** were dead?

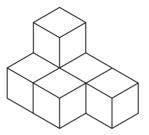
- Day \_\_\_\_\_
- (d) How did the amount of salt affect the **change** in the number of leaves?

1 mark

1 mark

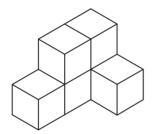
**13.** Each shape in this question is made from **six cubes**.

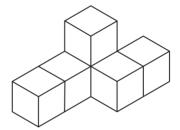
Look at this shape.

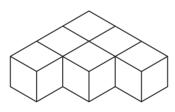


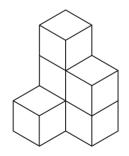
Which two of the diagrams below show the same shape?

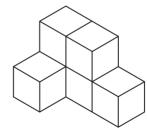
Tick ( $\checkmark$ ) them both.



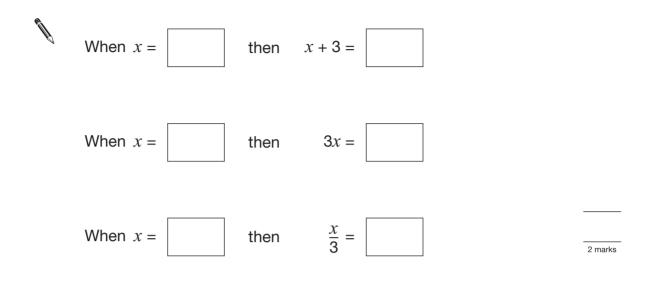








**14.** Write **numbers** in the boxes to make the statements true.



**15.** Boxes of tins are delivered to a shop.

There are **37 boxes**.

Each box contains **25 tins**.

How many tins are there?

2 marks

**16.** (a) Write the correct numbers in the gaps below.

$$1 \times 3\frac{1}{2} = 3\frac{1}{2}$$

$$2 \times 3\frac{1}{2} = 7$$

$$3 \times 3\frac{1}{2} = 10\frac{1}{2}$$

$$4 \times 3\frac{1}{2} =$$

$$5 \times 3\frac{1}{2} =$$

$$6 \times 3\frac{1}{2} = 21$$

1 mark

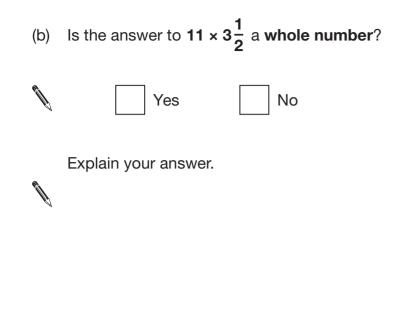
1 mark

Use the table to help you work out this calculation.

$$60 \times 3\frac{1}{2} =$$

1 mark

16



1 mark

**17.** Find the values of *x* 

5x - 3 = 12



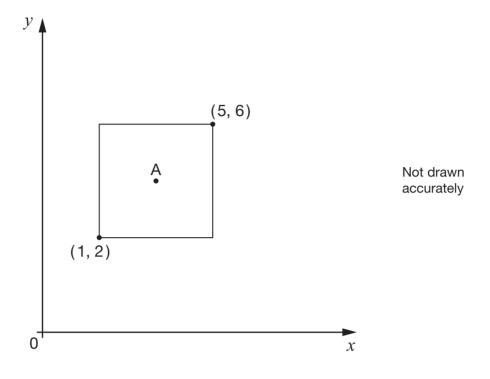
1 mark

13 + 2x = 3



17

**18.** Look at the square drawn on the graph.



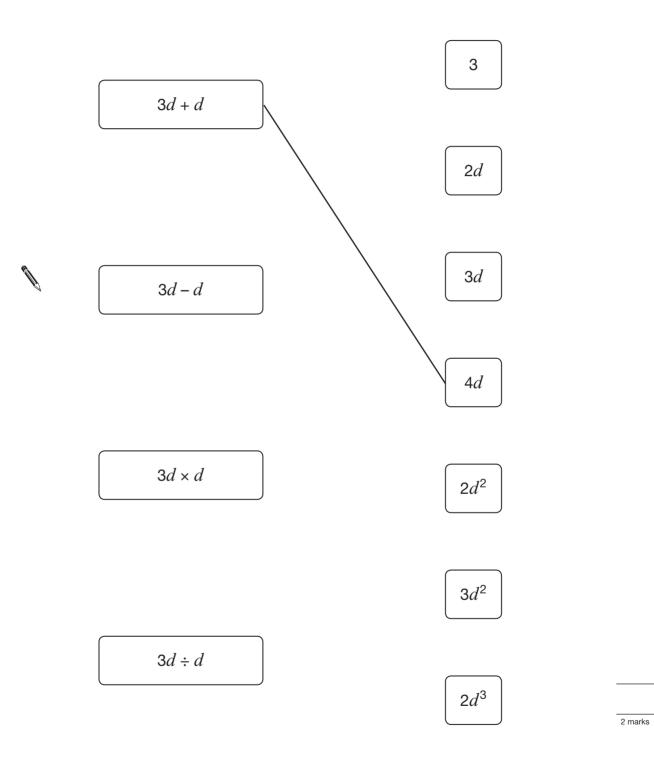
Point A is the centre of the square.

What are the coordinates of point A?

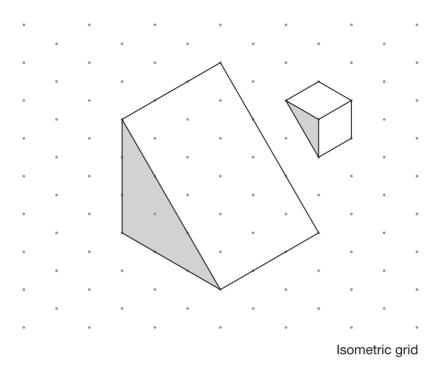
Ø

A is ( \_\_\_\_\_ , \_\_\_\_ )

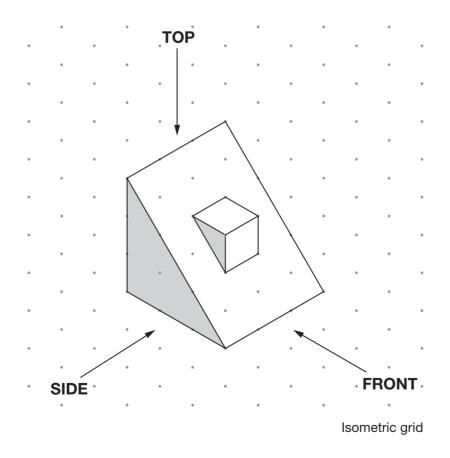
19. Match each expression on the left with the equivalent expression on the right.The first one is done for you.



**20.** Look at the two triangular prisms.

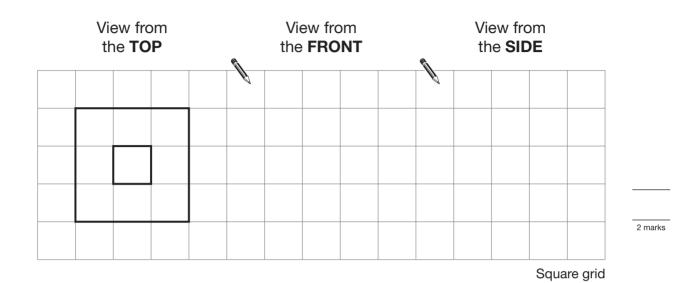


They are joined to make the new shape below.



Complete the views of the new shape on the grid.

The first one is done for you.



**21.** I am thinking of a number.

My number is a multiple of 6

What three other numbers must my number be a multiple of?

N \_\_\_\_\_, \_\_\_\_\_ and \_\_\_\_\_

1 mark

1 mark

## 22. There are 25 pupils in a class.

The table shows information about their test results in maths and English.

		English			
		Level 5	Level 6	Level 7	
maths	Level 5	0	1	1	
	Level 6	2	7	0	
	Level 7	2	1	4	
	Level 8	0	1	6	

(a) How many pupils had the **same level** in both maths and English?

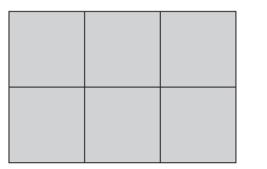
(b) How many pupils had a higher level in maths than in English?

**23.** The diagram shows a square with a **perimeter** of **12cm**.



Not drawn accurately

Six of these squares fit together to make a rectangle.



Not drawn accurately

What is the **area** of the **rectangle**?

You **must** give the correct unit with your answer.

1 mark

**24.** The table shows whether pupils in a class walk to school.

	Walk to school	Do <b>not</b> walk to school
Boys	2	8
Girls	5	10

(a) What percentage of the **boys** walk to school?



1 mark

(b) What percentage of the **pupils** in this class walk to school?

. %

Ø

**25.** A pupil recorded the times of **23** people running the 100 metres. The stem-and-leaf diagram shows the results.

	I						
13	6						Кеу:
14	1	3	4				13 6 represents 13.6 seconds
14	7	7	8	9			
15	0	1	1	3	4	4	
15	1		8		9		
16	2	2	4	4			

(a) Two of the people ran the 100 metres in 14.7 seconds.How many of them ran the 100 metres faster than this?

N \_\_\_\_\_ people

1 mark

(b) What was the **range** of times?

seconds

2 marks

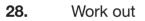
**26.** For each sequence below, tick  $(\checkmark)$  the correct box to show if it is **increasing**, **decreasing** or **neither**.

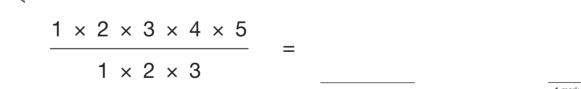


27. Find the value of *x* 

6 + 2x = x - 6

*x* = \_\_\_\_\_ 2 marks





**END OF TEST**